500 Series



Steel Garage Doors


Models: 501, 502, 50C, 511, 512, 51C



An American Tradition of Quality

NORTHWEST DOOR®

TRADITIONAL PANEL (Models: 501, 511)



Model 501 non-insulated and Model 511 insulated.


Traditional panels are our most popular design and work well
with most architectural styles. The small door panels add detail and charm
to the face of your home .The optional window designs shown below
are four panels wide and configured for single car garage doors.



Design Selection




ASHTON



STOCKFORD



CASCADE



STOCKBRIDGE




CATHEDRAL




STOCKTON



PLAIN LITE



Waterford



SHERWOOD



WILLIAMSBURG

CARRIAGE PANEL (Models: 50C, 51C)



Model 50C non-insulated and Model 51C insulated.
Carriage panel doors offer a unique and stylish appearance to your home. Three optional decorative hardware kits can also be added to enhance the look and charm of swing-type doors.
Eight optional window designs are shown below.

Design Selection



ASHTON



PLAIN LITE



HERITAGE



STOCKBRIDGE



ARCHED STOCKBRIDGE



STOCKTON



Cascade



WILLIAMSBURG






RANCH PANEL (Models: 502, 512)




Model 502 non-insulated and Model 512 insulated. Ranch panels are large, bold and impressive. The long narrow design of the panels add length and definition to the appearance of your home and enhances it's curb appeal.



Design Selection



Construction




25GA steel exterior

from the elements.

FOUR-COAT PAINT/PROTECTION

(1) Galvanized (2) Bonderized (3) Prime Painted (4) Finish Topcoat

Four standard colors are offered on all models or you can field paint to match your specific color requirement.



*The color samples shown above are not exact reproductions as slight variations do occur during the printing and production processes.

NO CFCs - NO HCFCs This product contains no ozone-damaging Chlorofluorocarbons or Hydrochlorofluorocarbons present in some urethane foam products.



Traditional Panel - Williamsburg



Ranch Panel - Stockton



Carriage Panel - Stockton



Twenty-Year Limited Warranty

500 Series Features:

- ★ Twenty-Year Limited Warranty
- ★ 25GA hot-dipped galvanized pre-painted steel
- ★ Baked-on polyester enamel finish
- ★ 4 standard colors
- * Easily field painted to any color you choose
- ★ 3 panel styles
- ★ Up to 12 window designs
- ★ Odd widths in 1" increments
- ★ 18" and 21" section heights
- ★ Sizes up to 18' wide, 14' high
- ★ Tongue & Groove weather-joint system
- ★ Cold weather vinyl bottom seal
- Heavy-duty galvanized hardware components
- Quiet and durable nylon rollers
- * Accurately calculated spring counterbalance
- ★ Optional low clearance and high lift hardware
- ★ Optional decorative hardware (50C, 51C)
- ★ Optional 400 Series 24GA steel garage doors

Standard Configurations

Door	Number of Panels			
Width	Traditional - Ranch - Carriage			
8', 9'	4	2	4	
10'	5	2	4	
12'	6	3	6	
14'	7	3	6	
16'	8	4	8	
18'	9	4	8	

Hardware Clearances

Clearance Hardware Type	Head Room	Side Room	
Extension	10"	3-1/2"	
Torsion	12"	3-1/2"	
Low Clearance	3-1/2"	4-1/2"	

Ask your Door Dealar about the Virtual Showroom Tablet App or visit our Design Gallery at: www.northwestdoor.com



Garage Doors

WARNING: Any adjustment to your door should be made by an experienced garage door installer, such as your Northwest Door dealer. Serious injury can result from improper adjustments to your door.

Lift Master. Northwest Door recommends LiftMaster® Professional Line Garage Door Openers on all Northwest Door® garage doors.



NORTHWEST DOOR®

Northwest Door, Incorporated 19000 Canyon Road East - Puyallup, WA 98375-9746 800-522-2264 www.northwestdoor.com Dealer Name:

